

# TEMPORAL AND SPATIAL ATTENTION IMPROVE **RECOGNITION MEMORY**



#### @jones\_silas\_lab www.jones-silas-lab.com

# Joanna K. Szymczak, Emma V. Ward, Enida L. Csiszer, & Alexander Jones

**Behavioural:** 

Detection task

Middlesex University

a.j.jones@mdx.ac.uk joannaszymczak2@gmail.com

#### Highlights

- > Recognition greater for items presented in a rhythmic relative to an arrhythmic manner, and for attended compared to unattended items.
- An interaction demonstrates that rhythmic presentation boosted recognition only for attended and not unattended items.
- Memory specific ERP components at recognition (the FN400 and late positive component (LPC) old/new effect) were differentially affected by both temporal structure and attention during encoding.

#### **Background**

In order to efficiently interact with our environment we need to generate predictions about where and also when events occur. Endogenously attending to a location in space facilitates behaviour for attended over unattended stimuli (Carrasco, 2014). Moreover, presenting events in a rhythm has been shown to enhance perception and facilitate responses for stimuli that appear in synchrony with the rhythm (Large & Jones, 1999). Recently, we demonstrated that presenting stimuli in a rhythmic manner also provides a benefit to recognition memory (Jones & Ward, 2019). The current research investigates how temporal and spatial attention interact during item encoding to influence later recognition memory.

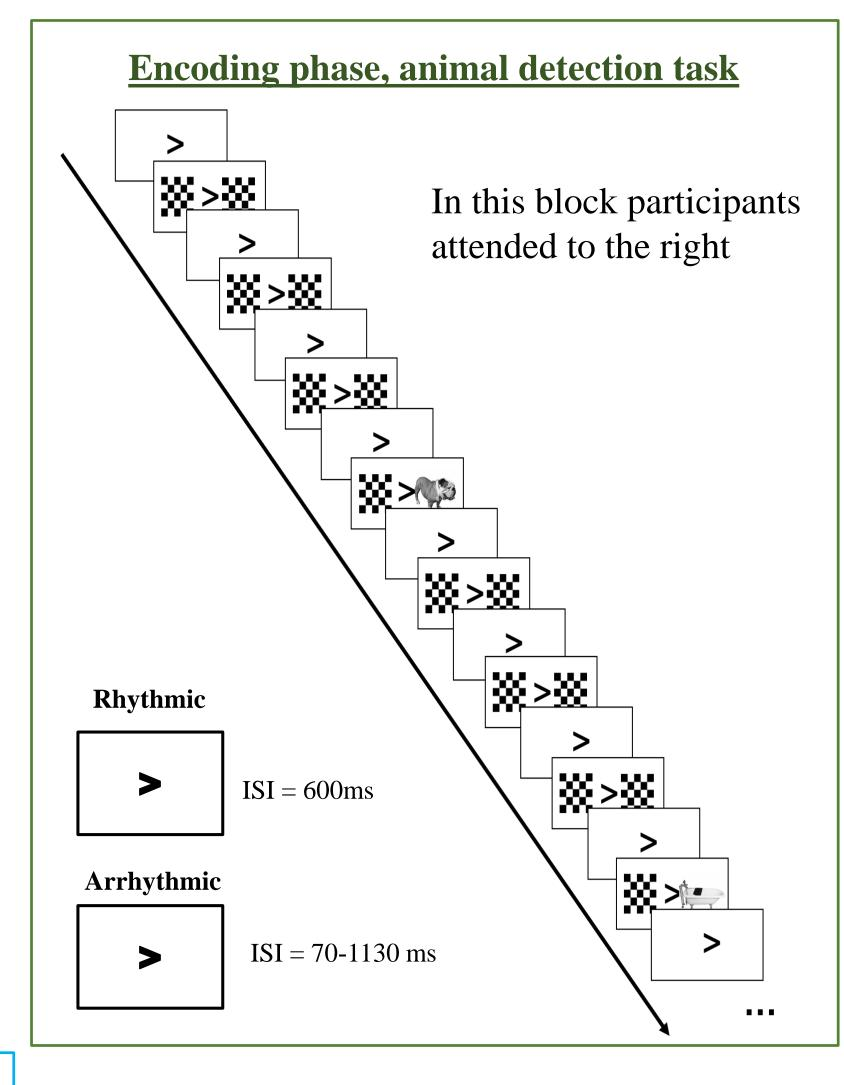
#### Methods

- > 28 participants (18-33 years old)
- ➤ Visual stimuli: The stimuli were 400x400 pixel greyscale images of everyday objects (e.g. a car, an apple) and checkerboards. Sixteen objects were animals (targets).

A detection task (encoding) was followed by a recognition task. There were 8 blocks (4 rhythmic and 4 arrhythmic encoding blocks).

#### > Detection task:

In each block, a stream of objects were presented to the left and right side of the screen. Object pairs were either both checkerboards one checkerboard and one object. An arrow (fixation point) was presented in the centre of the screen to cue attention to one side. Participants responded to targets only at the attended side. Each block followed a rhythmic (constant, predictable) or arrhythmic (random, unpredictable) temporal structure.



# **Old/new recognition task** 70-1130ms Was this object shown in the las 3 = guess no

## **Recognition task:**

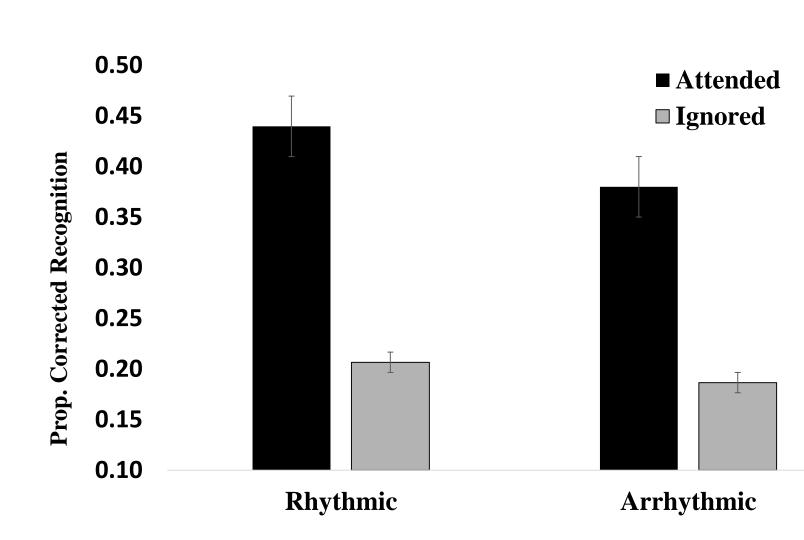
Participants judged whether they had seen the object before or not. In each block, 36 old objects along with 36 new objects were presented.

#### **EEG Recording & pre-processing** EEG was recorded from 64 scalp electrodes (Active Two, BioSemi) + 2 x HEOG. 0.1-40Hz bandpass filter. Segmented -100 to 800 ms after stimulus onset 100 ms baseline correction. Artefact rejection $\pm 100 \mu V$ .

#### > Awareness

At the end of the study participants completed a questionnaire to gauge awareness of the temporal manipulation.

- Recognition task Main effect of Spatial attention (p = .041), Temporal structure, (p < .001), and Spatial attention\*Temporal attention interaction (p =.028).
- Recognition performance for attended items was greater in rhythmic compared to the arrhythmic condition (p = .011). No difference for ignored items (p = .311, d =0.08).



#### **ERP:**

ERPs were time locked to recognition stimulus onset and analysis was separated by attended and unattended items. The mean ERP amplitude was computed for the FN400 (300-500 ms, Fz electrode) and Late Positive Component (LPC; 500-800, P3 electrode) and analysed using a 2x2 ANOVA with factors Temporal structure (rhythmic, arrhythmic) x Item (old, new objects).

Results

Target detection speed was faster in the rhythmic compared to arrhythmic condition (p = .050).

Correct detection of targets, and erroneous keypresses to non-targets did not significantly differ

between the rhythmic and arrhythmic conditions (p = .058 and p = .350 respectively).

#### **Attended items** Arrhythmic Rhythmic Fz Fz FN400 FN400 100 300-500 ms 300-500 ms Old/New effect Old/New effect Р3 500-800 ms 500-800 ms Old/New effect Old/New effect -- Old LPC LPC -- New \*\*\*p<.001, \*\*p<.01

#### **FN400**

#### > Attended Items only

Main effect of Item (p < .001). No effect of Temporal structure (p = .360), nor Temporal structure\*Item interaction (p =.606).

#### > Unattended Items only

Main effect of Item (p = .026)and significant interaction between Temporal Structure and Item (p = .037). There was no effect of Temporal structure (p =.117).

#### > FN400 summary

The FN400 showed old/new effect for attended items in both rhythmic and arrhythmic condition, whereas for unattended items in only rhythmic condition.

## **LPC**

# > Attended stimuli only

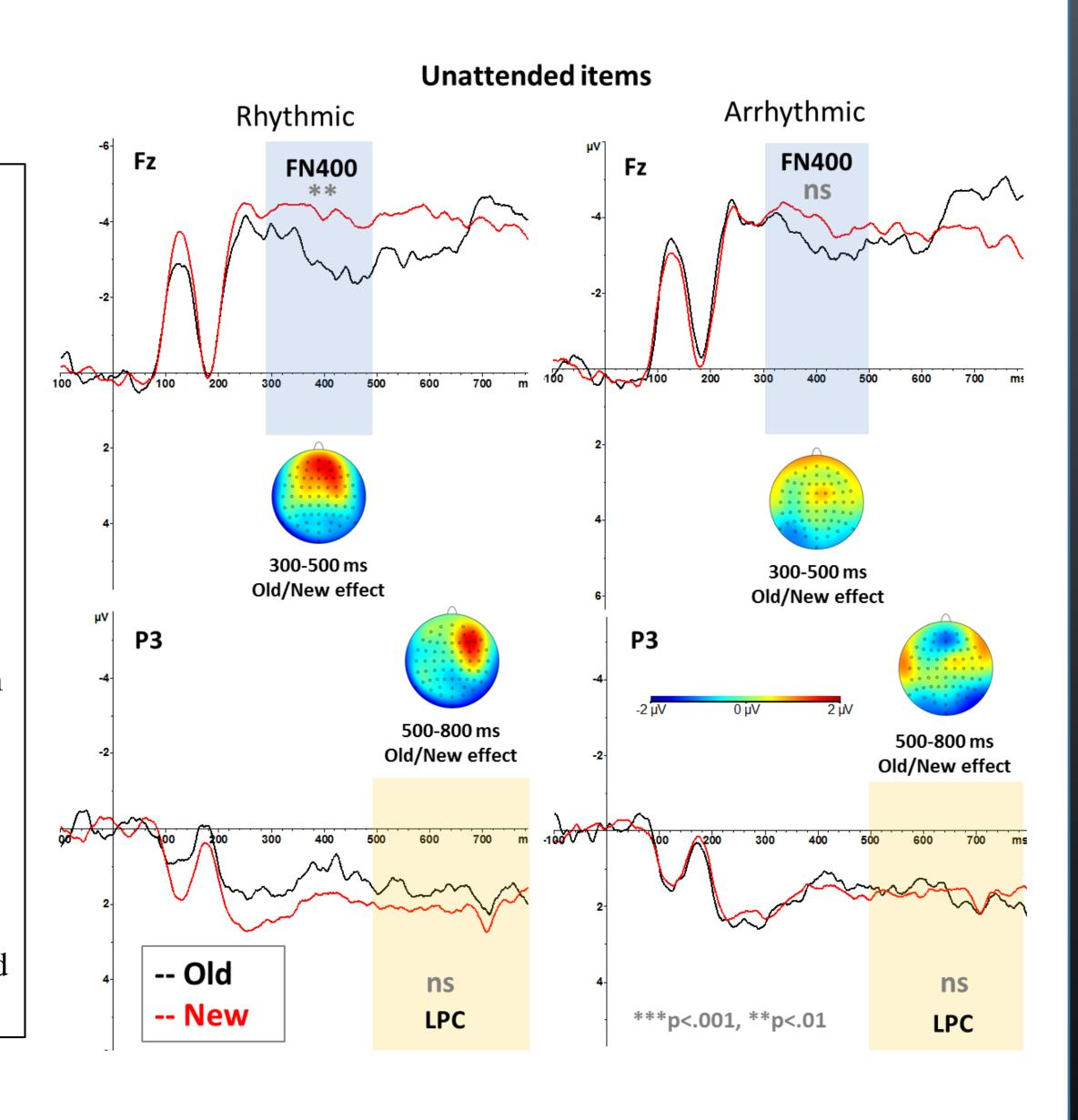
Main effect of Item (p = .002)whilst no significant effect of Temporal structure (p = .215)nor Temporal structure\*Item interaction (p = .760).

#### Unattended stimuli only

No main effect of Item (p =.604), Temporal structure (p =.542), Temporal structure\*Item interaction (p = .420).

#### > LPC summary

There was a LPC Old/New effect for items encoded in the rhythmic and arrhythmic condition, but only for attended items.



References

Carrasco, M. (2014). Spatial covert attention: Perceptual modulation. The Oxford handbook of attention, 183-

Jones, A., & Ward, E. V. (2019). Rhythmic temporal structure at encoding enhances recognition Journal of Cognitive Neuroscience, 1-14. https://doi.org/10.1162/jocn\_a\_01431

Large, E., & Jones, M. (1999). The dynamics of attending: How people track time-varying events. Psychological Review, 106(1), 119-159. doi: 10.1037/0033-295x.106.1.119



## Conclusion

The study provides new evidence that temporal and spatial attention influence memory encoding to enhance subsequent recognition. Manipulating spatial attention and rhythm at encoding was associated with distinct memory specific ERP components at recognition, suggesting deeper encoding for spatially attended compared to unattended items and those encoded with arrhythmic timings.